

directions...

O

Ο

Print the following number word cards onto card stock and laminate for durability.

Students will read the number word on the gingerbread card and record the number on their activity sheet. Pages 3-4: Numbers between I-20 Pages 5-6: Numbers ranging from I-50


0






























©2013 Caitlin Clabby















©2013 Caitlin Clabby













©2013 Caitlin Clabby

	Directions: Read the num	Name J NUMBER ber word on the gingerbread car number in the box.	
أكم	0	6.	R
>	2.	7.	
ζ	3.	8.	
2	4.	9.	
$\left\{ \right\}$	5.		
	©2013 Caitlin Clabby		

Copyright ογογογογογογο,

Copyrights and Reprinting 2011 - 2013 © Caitlin Clabby, Kindergarten Smiles

All rights reserved. Purchase or download of this item entitles the purchaser/user the Right to reproduce the pages in limited quantities for classroom use only. Duplication for an entire school, an entire school system or commercial purposes is strictly forbidden without written permission from the publisher. Publisher: Caitlin Clabby, Parkland, Florida 33076 caitlin0225@aol.com Copying any part of this product and placing it on an intranet or internet in any form (even a personal/classroom website) is strictly forbidden and is a violation of the Digital Millennium Copyright Act (DMCA).

These items will be picked up in a Google search and traced back to the publishing site.

0

>

Thank You!!

Thank you so much for your purchase! If you have any questions, or suggestions, then please feel free to email me at: <u>Caitlin0225@aol.com</u>

Make sure you don't miss out any of my FREEBIES! You can follow my blog at: <u>http://kindergartensmiles.blogspot.com</u>

С



You can also become a fan on Facebook at: <u>https://www.facebook.com/KindergartenSmiles</u>

